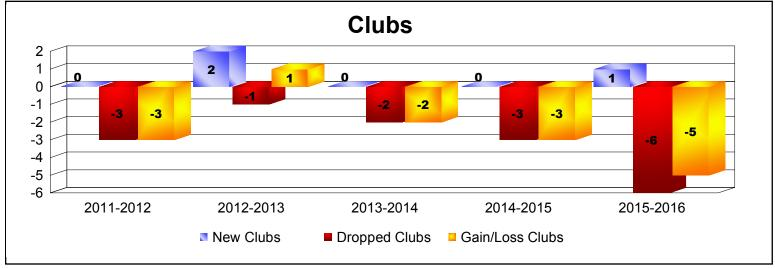
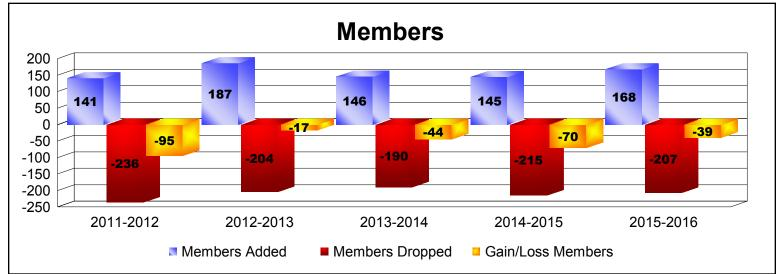
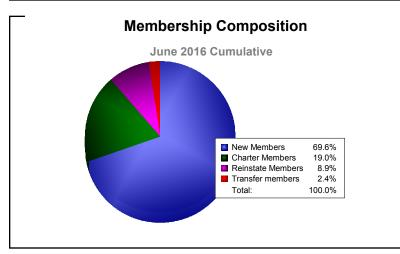
District 30 S

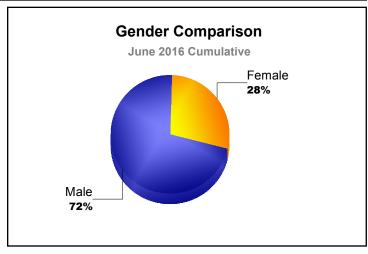
As of June 2016 Cumulative

| Year | New Clubs | Dropped Clubs | Gain/ Loss Clubs | New Members | Charter Members | Reinstate Members | Transfer Members | Total Member Added | Total Members Dropped | Gain/ Loss Members |
|-----------|--------------|------------------|------------------------|----------------|--------------------|----------------------|---------------------|--------------------------|-----------------------------|--------------------------|
| 2011-2012 | 0 | -3 | -3 | 93 | 0 | 9 | 39 | 141 | -236 | -95 |
| 2012-2013 | 2 | -1 | 1 | 122 | 56 | 7 | 2 | 187 | -204 | -17 |
| 2013-2014 | 0 | -2 | -2 | 113 | 15 | 12 | 6 | 146 | -190 | -44 |
| 2014-2015 | 0 | -3 | -3 | 136 | 1 | 6 | 2 | 145 | -215 | -70 |
| 2015-2016 | 1 | -6 | -5 | 117 | 32 | 15 | 4 | 168 | -207 | -39 |
| Average | 1 | -3 | -2 | 116 | 21 | 10 | 11 | 157 | -210 | -53 |









MBR0065 Page 1 of 1 9/15/2016 10:44:33AM